

Biophilic Table Designs Biophilic design incorporates natural elements, materials, and

patterns to boost health, well-being, and productivity. The approach can take many forms—such as integrating plants into the environment, using natural materials like wood or stone, or incorporating natural patterns and textures. The design can be applied to a range of spaces, including offices, healthcare facilities, schools, and public spaces.

This rising design trend can help you attract and retain

The Benefits of Biophilia

talent! Studies show that incorporating nature into a design offers health benefits to those in the space.



creativity and productivity

Encourages







environment

Incorporate the benefits of biophilia with a variety of customizable wood table top options.

Specialty Tables



Wafer Ply

Random Plank

16465/17465

Ash or Maple -



Distressed Plank **Wood Top**



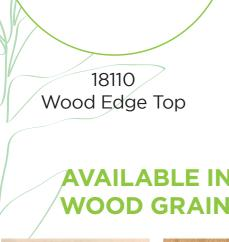
High Traffic Use





Wood edge tops with laminate insets

are perfect for areas that see heavy use.






White Wash

Chestnut



Grey

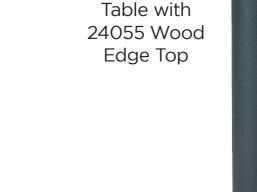
Weathered



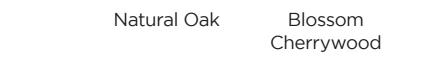
Dark Walnut

LAMINATE OPTIONS AVAILABLE


IN A VARIETY OF BIOPHILIC DESIGNS




200 Series

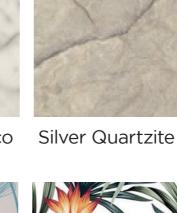










Ginko



Stone Tops

Solid surface table tops are durable, easy to clean, and can

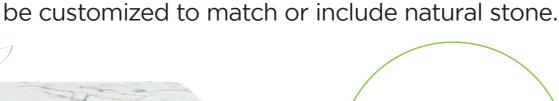





Apple Leaf

White Ash

Oahu



Solid Surface Top





40511 Square Edge Granite Top



BOTANICALS

